

## CITES

Convention on International Trade in Endangered Species of Wild Fauna and Flora Convention entered into force on July 1, 1975.

184 Parties (183 countries and the European Union)

CITES aims to ensure that international trade in plants and animals does not threaten their survival in the wild.




#### WHAT DOES CITES DO?

CITES regulates the export, reexport, and import of live and dead animals and plants, and their parts and derivatives, of species included in Appendices I, II, or III.

CITES regulates **international trade** through a system of permits and certificates that:

- are issued if the trade is not detrimental to the survival of the species and was legally acquired.
- must be presented when leaving and entering a country.





## Appendix I

## Appendix II

## Appendix III

Commercial international trade is generally prohibited

Commercial and non commercial international
trade allowed through
issuance of permits and
certificates

Commercial and non commercial international
trade allowed through the
issuance of a Legal
Acquisition Finding for
export


~704 spp. of animals ~400 spp. of plants

~5,500 spp. of animals ~34,000 spp. of plants Numerous higher taxonomic listings

372 spp. of animals 134 spp. of plants

## **APPENDIX II**

- •Species vulnerable to overexploitation but not at immediate risk of extinction
- •Commercial & noncommercial trade allowed
- Inclusion in Appendix II decided at a CoP
- Permits/certificatesrequired for export, butnot for import





## APPENDIX III

- •Appendix III includes wildlife and plants that are protected in at least one country, which has sought the assistance of other CITES Parties, to regulate international trade of that species.
- •Commercial & non-commercial trade allowed
- •Inclusion in Appendix III decided unilaterally by a country
- •Legal Acquisition Finding required to receive a permit for export



## CITES RESOLUTIONS

Resolutions include the guidance provided by the Conference of the Parties on how to interpret the provisions of the Convention

THE CONFERENCE OF THE PARTIES TO THE CONVENTION

- 1. RECOMMENDS Parties collaborate and assist in building financial and technical capacity in developing countries to implement and enforce CITES and other related international obligations that apply to protect marine turtles...
- 2. RECOMMENDS Parties affected by illegal trade in marine turtles provide capacity-building interventions, scale up efforts to address illegal harvest...
- 3. RECOMMENDS Parties improve monitoring, detection, and law enforcement activities at all transaction points...



# Road to the Conference of the Parties.

#### Nov/Dec 2024

Next USFWS
Federal Register
Notice

#### May/June 2025

Document Submission for the CoP (150 days before CoP)

#### Likely Dec 2025

CITES CoP in Uzbekistan

## February 2025

Standing Committee: Eel Resolution Finalized for Submission to the CoP

#### June/July

Next USFWS Federal Register Notice and Announcement of the Public Meeting

## Contacts

Deb Hahn, International Relations Director dhahn@fishwildlife.org 202-838-3458

Gordon Batcheller, NEAFWA CITES Rep gordon.batcheller@neafwa.org

Buddy Baker, SEAFWA CITES Rep buddy.baker@seafwa.org





## AMERICAN EEL FMP REVIEW 2023 FISHING YEAR



American Eel Management Board October 2024

#### Outline



- Status of the FMP
- Status of the Stock
- Status of the Fishery
- PRT Review of State Compliance
- PRT Recommendations





#### Management Measures (all life stages)

- Required YOY survey (2000)
- All states must maintain regulations (2000)
- Trip level catch and effort reporting by harvesters and dealers at least monthly (Addendum I)
- Sustainable fishery management plans:
  - Fishing Mortality Plan
  - Transfer Plan quota from yellow to glass
  - Aquaculture Plan: 200 pounds of glass eels if can demonstrate watershed contributes minimally to spawning stock
- Plans must scientifically demonstrate they will not increase overall fishing mortality
- No change in regulations





#### **Glass Eel Fishery Requirements**

- Max of 25 pigmented eels per pound of glass eels (2014)
- Maine glass eel quota of 9,688 lbs with payback (2015)
- Daily trip level reporting with daily electronic accounting for both harvesters dealers (2014/2015):
  - Maine has electronic monitoring program for daily reporting
  - Harvester to dealer
  - Dealer to dealer
  - Export from state
- Maine required to implement life cycle survey (2015)





#### Yellow Eel Fishery Regulations

- Minimum size of 9" (2014)
- ½" x ½" min mesh size for yellow eel pots
- Recreational 25 fish bag limit per day per angler
- Crew and captain allowed 50 fish bag limit per day
- Coastwide harvest cap of 916,473 lbs (2019)
- Management trigger of 10% overage for 2 years (2019)
- Addendum VII (May 2024)
  - Coastwide harvest cap of 518,281 pounds starting 2025





#### Silver Eel Fishery Regulations

- Seasonal closure from Sept 1 Dec 31, no eel take except from baited pots/traps and spears (2015)
- Exemption for weir fishery in Delaware River and its tributaries in NY (2014)
  - Restricted to 9 permits that may be transferred (2015)
- No change in regulations





#### Aquaculture Plans:

- Maine submitted a continuation of Aquaculture Plan for 2024
  - Approved by the Board in August 2023
  - 200 lbs were harvested by American Unagi in 2023



#### Status of the Stock

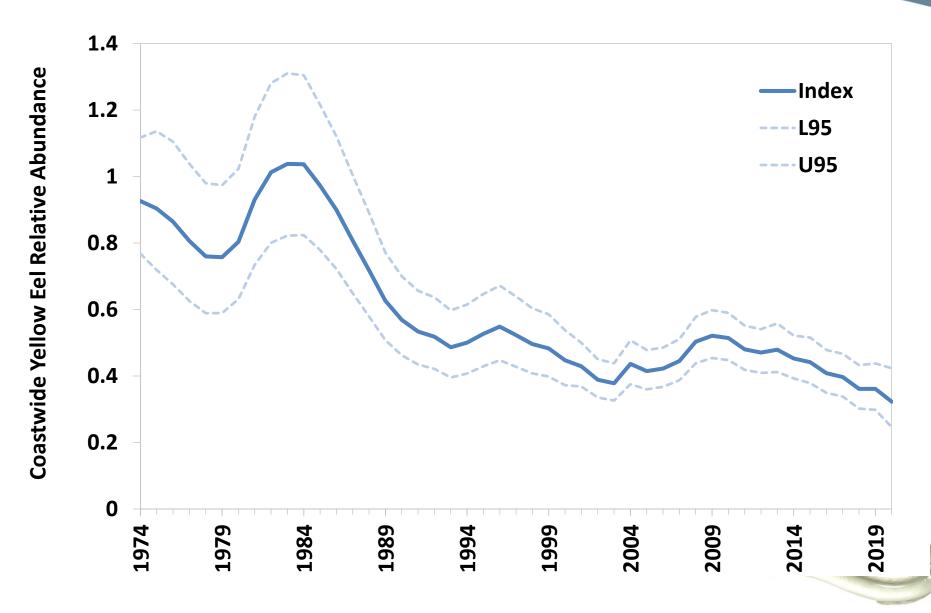


- Benchmark stock assessment peer reviewed in 2022 and accepted for management in 2023
- Stock status: depleted at or near historically low levels
  - combination of factors: historical overfishing, habitat loss, predation, turbine mortality, environmental changes, disease, etc.
- Yellow eel population declined since last assessment
- No overfished/overfishing determination
- Addendum VII (2024) responds to depleted status



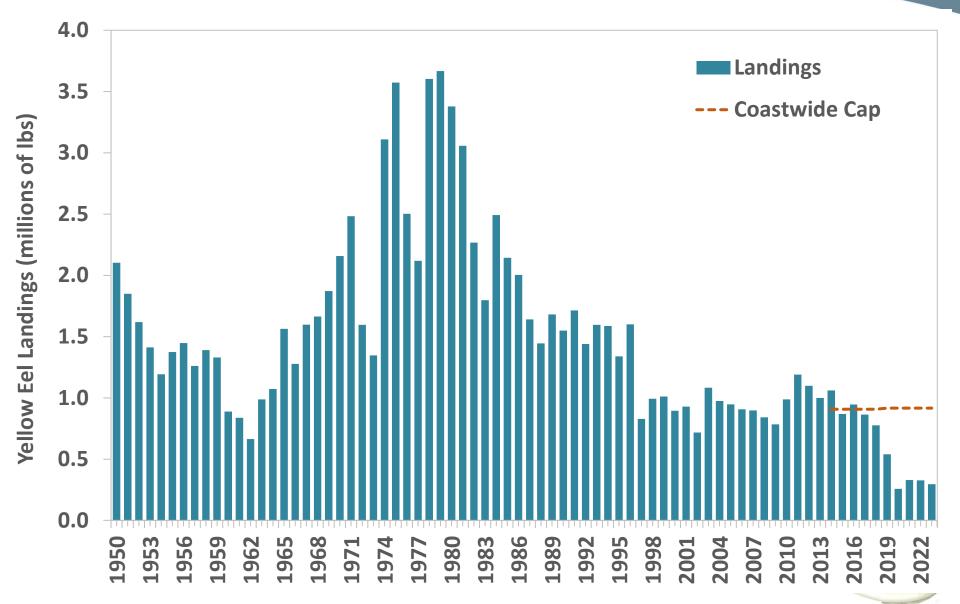
#### Yellow Eel Abundance Index





## **Commercial Landings**





## Status of the Fishery



#### **Commercial Landings**

- State-reported landings of yellow/silver eels were around 295,934 lbs in 2023
  - 10% decrease from 2022
  - 32% of the coastwide cap
  - Maryland, Virginia, and New Jersey account for 80% of coastwide harvest
- Maine Glass Eels: 9,510 lbs in 2023
  - SC landings are confidential



#### **PRT Review**



#### **Glass Eel Fishery Regulations**

 No noted issues on glass eel regulations from state compliance reports

#### **Yellow Eel Fishery Regulations**

- New York minimum mesh regulations not consistent with Addendum III
  - Allowance for an escape panel of ½" by ½" mesh instead of adopting minimum mesh size for eel pots
  - In process of implementing consistent regulations



#### **PRT Review**



#### Silver Eel Fishery Regulations

- Delaware has not implemented regulations preventing harvest of eels from pound nets from September 1 through December 31.
  - No pound net landings have been reported in the state in over 50 years
  - Delaware will address this issue as part of any future changes to the eel regulations
- Florida does not have a regulation preventing harvest of eels from pound nets from September 1 through December 31
  - The state is unaware of any active pound net fishery in the past 10-15 years



#### De minimis



- Standard: by life stage, for preceding 2 years\*
   average commercial landings constitute less than
   1% of the coastwide commercial landings for that
   life stage.
  - \*Will change to 3 years under Addendum VII
- New Hampshire, Massachusetts, Pennsylvania,
   D.C., Georgia, and Florida requested de minimis status for their yellow eel fisheries.
  - Florida average yellow eel landings for 2021-2022 are>1% of coastwide landings

## **PRT Recommendations**



- Consider state compliance notes
- Request NY separate yellow and silver eel landings
- Reevaluate requirement to report catch disposition
  - % bait vs % food
- Engage Committee on Economic and Social Sciences (CESS) to conduct analysis of market demand, specific to food vs bait markets, international market demand
- Work with USFWS to compare landings and exports



